

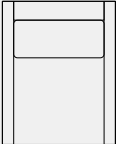
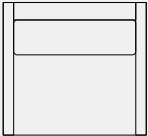

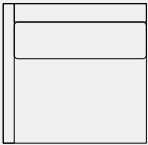
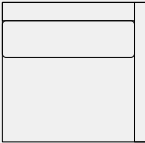
Romano

Broome Chair



With its generous 2 over 2 back and seat cushions, and smooth soft curved arms, the BROOME is the perfect balance of comfort and design. The updated look of each piece adds sophistication and style to any decor. With countless fabrics to choose from, the possibilities are endless.

CONFIGURATIONS

ILLUSTRATION	ITEM	DIMENSIONS	ILLUSTRATION	ITEM	DIMENSIONS
	Chair BR11	29.0"W 38.0"D		Chair 1.5 BR12	39.0"W 38.0"D
	Chair 1.5 Armless BR15	33.0"W 38.0"D		Chair 1.5- LHF BR17	36.0"W 38.0"D
	Chair 1.5 RHF BR18	36.0"W 38.0"D			

OPTIONS		OTHER DIMENSIONS				
Leg options: Broome2", Broome3"(surcharge)	Fill options: FAB, HIP, SUP, LUX	Depth: 38"	Seat Height: 17"	Height: 30"	Arm Height: 20"	Seat Depth: 23"